Queensland

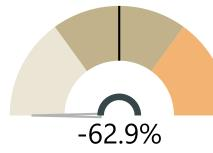
Total this quarter:

\$128.3M

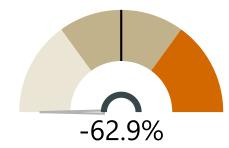
Total this year:

\$128.3M

% Change 2020 - 2021



% change this quarter 2020-2021

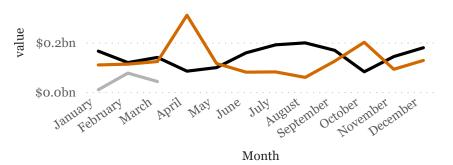




Value by Month under \$100m

Year • 2019 • 2020 • 2021

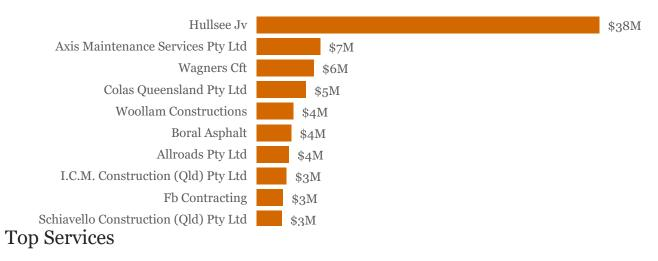
\$0.4br



Top Ten Government Agency Buyers



Top Ten Contractors



Building and Facility Construction and Maintenance S...Image: Second Second

\$113.76M